








f | L'Oréal Professionnel | @lorealpro | @lorealproeducationcanada

WWW.LOREALPROFESSIONNEL.CA







#### DEMI-PERMANENT TONE ON TONE RICH AMMONIA-FREE HAIR COLOUR

APPLICATION

shampoo.

20 minutes.

with emulsion.

• Do not use heat.

FUTURE APPLICATION

Classics Colour Shampoo.

**TO COVER FIRST GREY HAIR** 

**ESSENTIAL USES** 

Diactivateur 15 vol.

NATURAL HAIR

Diactivateur 9 vol.

Processing time: 20 min

Processing time: 20 min

Apply with brush or applicator bottle

Shampoo and rinse abundantly and

finish with a Pro Classics Colour

Apply the mix on the regrowth only and let process

• If hair colour is well maintained, simply take through

• Shampoo and rinse thoroughly and finish with a Pro

• To cover up to 30% grey hair, use Diactivateur 9 vol.

To cover between 30% and 70% grey hair, use

TO BRING A FIRST REFLECT OR COLOUR TO

• To give a first reflect to a same base level, use

• To give a reflect and lighten, use Diactivateur 15 vol.

• Take through lengths for the 5 last minutes.

on regrowth, lengths and ends.

#### CHARACTERISTICS

- Demi-permanent
- Ideal for natural or colour-treated hair.
- Cream texture.
- Lightens up to 1.5 level.
- Covers up to 70% of grey hair.
- Deep and rich tones.
- Exceptional softness.
- Darkens up to 4 tones without pre-colouring.

#### TECHNOLOGY

- Advanced Alkaline Technology.
- Before colour: on natural hair, the cuticle scales are closed.
- During colour: the alkaline agents slightly open the hair fiber allowing colourants to penetrate the cuticle.
- After colour: DIA Richesse has the ability to lighten up to 1.5 level, cover up to 70% grey hair and create rich, profound tones.

## PREPARATION

In an applicator bottle or bowl, pour 50 ml of a DIA Richesse tube + 75 ml of 9 vol. (2.7%) or 15 vol. (4.5%). Mix.

#### **RATIO: 1:1.5**



#### DEVELOPERS RULES

- 6 volume: Less lift, subtle reflect, perfect to achieve tone on tone colour.
- 9 volume: Less lift, perfect balance to reveal reflection and depth.
- 15 volume: Up to 1.5 level of lift, perfect reveal reflection, to achieve best result on grey hair.

## DIAL I G H

#### DEMI-PERMANENT TONE ON TONE LUMINOUS AMMONIA-FREE ACID HAIR COLOUR

## **CHARACTERISTICS**

- Demi-permanent.
- Gel-cream texture.
- Luminous tones.
- Zero lift.
- Vinyl shine.
- Intense care for the hair.Ideal for sensitized hair.
- Darkens up to 2 tones on coloured or sensitized hair.

#### TECHNOLOGY

- Gentle Acid Technology.
- Before colour: on colour-treated and sensitized hair, the cuticle scales are already opened.
- During colour: DIA Light has an acid pH close to the natural pH of the hair. There is no lift with gentle penetration of colourants for long-lasting colour.
- After colour: The cationic polymers in DIA Light have a resurfacing effect on the cuticle, leaving the hair with amazing shine and softness.

#### **PREPARATION**

In an applicator bottle or bowl, pour 50 ml of a DIA Light tube + 75 ml of 6 vol. (1,8%) or 9 vol. (2,7%). Mix.

#### **RATIO: 1:1.5**

**DEVELOPERS RULES** 

and depth, darkens up to 2 levels.

on tone colour.



• 6 volume: Subtle reflect, perfect to achieve tone

• 9 volume: Perfect balance to reveal reflection

• 15 volume: Intensity and best reveal reflection.

#### TIPS

- Ideal to colour and/or cover grey hair the day of a texture service (9 vol only).
- Ideal to darken or go back to a natural base.
- The CLEAR shade allows to reduce the reflect of all DIA Richesse by mixing it to the selected shade:
   1/4 CLEAR + 3/4 selected shade or 1/2 CLEAR + 1/2 selected shade.

#### APPLICATION

- Apply with brush or applicator bottle.
- Shampoo and rinse abundantly and finish with a specific post-colour shampoo.
- Do not use heat.

## FUTURE APPLICATION

- To take-through colour with acid pH.Apply the oxydative colour (Majirel,
- Inoa) on the regrowth et take through with the corresponding Dia Light shade with 9 vol.



ex: INOA 6.34 ex: DIA LIGHT 6.34

with 9 vol. (5 to 20 minutes)

#### Processing time: 20 min

To tone blondes (highlights or colour)

For a discreet result, use the 6 vol.

• For a more intense result, use the 15 vol.

- For a more sustained result, use the 9 vol.
- Apply on towel-dried hair.

SHADES DEDICATED TO TONE HIGHLIGHTS, MIXABLE TO CREATE INFINITE EFFECTS.

Processing time: 5 to 20 min

### TIPS

- Ideal to correct warm reflects and to darken up to 2 levels (with 9 vol.).
- Ideal to revive the hair colour and bring shine the day of the permanent service: - to recolour or bring shine, use the 6 vol. - for an effect up to 1 tone darker, use the 9 vol.
- When mixed with a selected DIA Light shade, the CLEAR allows to reduce its reflect.



## COLOUR MATCHING GUIDELINES

USE DEMI-PERMANENT COLOUR TO REFRESH MID-LENGTHS AND ENDS

LONGER LASTING COLOUR • GENTLER ON THE HAIR
 INCREDIBLE SHINE • BETTER UNIFORMITY

Colour matching can be done with both DIA Light and DIA Richesse. We generally suggest colour matching with DIA Light, except in circumstances where there is not a direct DIA Light match or the desired taste of colour is more opaque (Majirel Cool Cover shades). This chart does not represent the entire INOA/Majirel portfolio of shades. TIP: Identify the porosity of your client's hair, as well as the desired taste of colour to better help you choose between DIA Light and DIA Richesse. For porous or sensitized hair, dilute recommended colour match formula with Clear.


I - INOA shade only
M - Majirel shade only


ALL SHADES ARE DIA LIGHT EXCEPT WHEN MARKED WITH AN ASTERISK (\*), INDICATING A DIA RICHESSE SHADE.

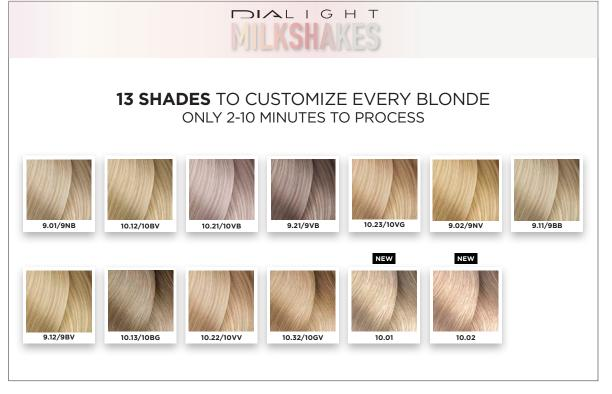
MAT GREEN		ASH BLUE		IRIDESCENT VIOLINE		COOL				мосна		EXTRA COVERAGE		WARM BROWN & BLONDE		GOLD		COPPER		RED		MAJIREL COOL COVER		MAJIREL COOL COVER NATURAL	
INOA/ MAJIREL SHADE	DIA Match	INOA/ MAJIREL SHADE	DIA Match	INOA/ MAJIREL SHADE	DIA Match	INOA/ MAJIREL SHADE	DIA Match	INOA/ MAJIREL SHADE	DIA Match	inoa/ Majirel Shade	DIA Match	inoa/ Majirel Shade	DIA Match	INOA/ MAJIREL SHADE	DIA Match	INOA/ MAJIREL SHADE	DIA Match	INOA/ MAJIREL SHADE	DIA Match	INOA/ MAJIREL SHADE	DIA Match	INOA/ Majirel Shade	DIA Match	inoa/ Majirel Shade	DIA Match
8.07 M	8	10.01 M	10.01	9.2	9.02	10.21 M	10.21		FORCED	7.8	7.8		9*	9.31M	9.31	9.3	9.3	8.43 M	<sup>3</sup> / <sub>4</sub> 8.34 + <sup>1</sup> / <sub>4</sub> 7.43	6.6 M	¼ 5.66 + ½ clear	CC 9.11	9.11	CC 9	9.11
7.07	7	10.1	10.12 or 10.01	9.22	10.22	10.23	10.32	10.1	10.01 or 10.12	6.8	6.8*	8.0 M	8	8.31	8.31*	8.03 M	9.03	7.4 M	7.4	6.60 M	½ 5.60* + ½ clear	CC 9.1	9.11	CC 8	8
7.17	7	9.01	9.01	9.02 M	9.02	9.12	10.12	9.1	9.1	5.8	5.8*	7.0	7	7.31	7.31	8.3	8.3	7.40 M	7.40	6.64	6.64	CC 8.11	9.11	CC 7	7
6.07	6	9.1	9.01	5.20	½ 4.20* + ½ clear	9.13 M	9.13	9.13	9.13	NATU	JRAL	6.0	6	7.35	7.35	8.30 M	½ 7.30* + ½ clear	7.43	7.43	6.66	½ 5.66 + ½ clear	CC 8.1	8.1	CC 6	6
6.17 I	6	9.11	9.11	4.20	4.20*	9.23 M	9.03	8.1	8.1	10	½ clear + ½ 9	5.0	5	6.31 I	7.31	8.34	8.34	7.44	7.40	5.5	¾ 5.5* + ¼ clear	CC 7.11	½ 6.11 + ¾ 8.1	CC 5	5
5.17 I	5.07	8.01 M	9.01			9.02 M	9.02	8.13	9.13	9	9*	4.0 M	4	6.32 l	½ 6.3 + ½ 6.23	7.3	½ 6.3 + ½ 8.3	6.40	7.40	5.60	5.66	CC 7.17	½ 6.1 + ½ 8.1	CC 4	4
		8.1	8.1			8.13	9.13	7.1	8.1	8	8	3.0	3*	5.31 l	5.31	7.34	8.34	6.45	6.45	5.62	½ 4.62* + ½ clear	CC 7.1	8.1		
		7.1	8.1			7.12 M	7.12	7.13	7.13	7	7	INOA NATU	GOLD JRAL	5.32	5.32	6.03 M	½ 6.3 + ½ clear	6.46	6.46	5.64	6.64	CC 6.11	6.1		
		7.11	8.1			7.13	7.13	6.1	6.1	6	6	9.3	9.3	5.35	5.35*	6.3	6.3	5.45 l	6.45	4.65 M	5.65*	CC 6.17	6.1		
		6.1	6.1			7.23 M	8.23	6.13	6.13	5	5	7.3	½ 6.3 + ½ 8.3	4.35 M	5.35*	6.34	6.34					CC 6.1	6.1		
		6.11	6.1			6.13	6.13	5.1	6.1	4	4	6.3	6.3			5.3	6.3					CC 5.1	½ 6.1 + ½ 6.11		
		5.1	6.1			6.23	6.23	4.1	4.1*	3	3*	5.3	5.3*			4.3	4.3*								
		5.11 I	6.1			5.12	5.12*			1	1*														
		2.10	2.10*			5.15	5.15*																		
						4.15	4.15*																		
		IFT, MAJIBL	OND AND		WE DO NO	T DECOMM		LID MATCH	INIC MUTIL F	NA DUE TO	, DDOGESSI	NC TIME		Ŧ.	:		:	-		-		-		!	

FOR MAJIREL HIGH LIFT, MAJIBLOND, AND MAJILIFT, WE DO NOT RECOMMEND COLOUR MATCHING WITH DIA DUE TO PROCESSING TIME. WE DO RECOMMEND TONING WITH DIA LIGHT OR DIA RICHESSE AFTER INITIAL SERVICE.

# **68 SHADES**ADVANCED ALKALINE TECHNOLOGY

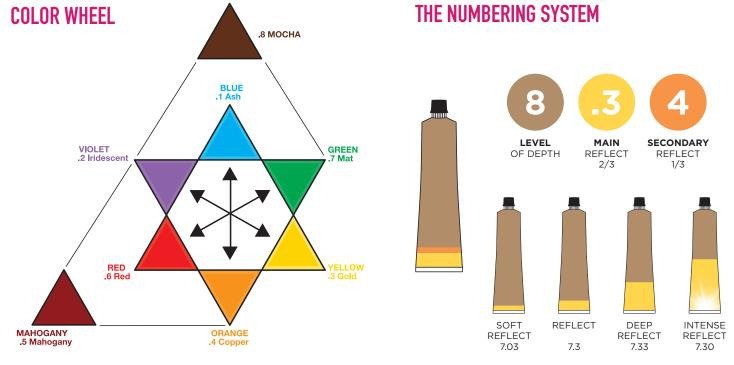












## NATURAL LEVELS/DOMINANT PIGMENTS

--- NATURAL LEVELS -— — DOMINANT PIGMENTS — — — NEUTRALISATION — 10 | Lightest yellow IRIDESCENT Yellow orange 6 Dark blonde ASH 5 | Red orange 5 | Light brown 4 Red 4 Brown MAT 3 Red 3 Dark brown 2 Red 2 Darkest brown

1 Black

IMPORTANT: THIS PRODUCT CAN CAUSE AN ALLERGIC REACTION WHICH IN CERTAIN RARE CASES CAN BE SEVERE.

- TO HELP MINIMIZE THE RISK OF AN ALLERGIC REACTION, YOU AND YOUR CLIENT MUST FOLLOW THESE PRECAUTIONS:

   WEAR SUITABLE DISPOSABLE GLOVES during the preparation, application and rinsing of the product.
  - DO NOT USE IF: your client has already had a reaction to a haircolour product. your client has a sensitive, itchy or damaged scalp.
  - IF YOUR CLIENT HAS A TATTOO, the risk of an allergic reaction may be increased. • PERFORM A SKIN ALLERGY TEST 48 HOURS BEFORE EACH USE OF THIS PRODUCT,
  - AS ALLERGIES CAN DEVELOP SUDDENLY, EVEN THOUGH YOUR CLIENT HAS PREVIOUSLY USED A HAIR COLOUR PRODUCT. • USE EXCLUSIVELY WITH THE RECOMMENDED DEVELOPERS, 6-VOL (1.8%), 9-VOL (2.7%), 15-VOL (4.5%).